Balustrade / Single Inline Handrail & Kerbrail

For level and ramp applications above one metre





Key features

- > Modular flexibility
- No-weld assembly
- > Flat pack delivery
- > Reduced corrosion
- > Colour options
- > Available ex-stock
- > BIM & CAD Support

Applications suited to

- Retaining walls and carparks
 Access ramps and stairs
 Accommodation units

- Sporting facilities and stadiums
 Public transport and sightseeing
- > Fire and access stairs
- > Footbridges and culverts
- Loading bays and mezzanines
 Refer to applicable NZ Standards and Building Codes.

Specification Summary

Supply and install the proprietary CB35 barrier system to substrate according to Moddex specifications, or by a Moddex accredited installer.

Technical Data

Material

Stanchions, rails & balustrades	Steel/grade C250 & 350
Kerb Rail	Aluminium Extrusion (with EPDM Seperation pads)
Clamp fittings	Malleable Cast iron
Clamp locking screws	Stainless Steel (304)

Protective coating

	_
Stanchions, rails and balustrades	G390 Hot-dip Galvanized (min 390g/m²)
Clamp fittings	Hot-dip Galvanized with patented protective coating on threads
Optional	Powder coating and paint specs*
	6 5 1 6 1 15 11

*The standard process for Powder Coated and Painted handrail products is as follows: black steel is used for fabrication and then hot-dipped galvanized. Product is then de-gassed and pre-treated before powder coating is applied on top of galvanising.

Dimensions

Variable depending on application/code Stanchions

Diameter	48.3mm OD 41.9mm ID
Nominal	3.2mm - 4.0mm
Thickness	(loading dependent)

Diameter	48.3mm OD 41.9mm ID	
Nominal Thickness	3.2mm	

Balustrade

Baluster	12mm
Baluster Centres	100mm (88mm gap)
Heavy Duty Baluster	16mm
Baluster Centres	100mm (84mm gap)

Clamp fittings

Thickness	5.0mm (approx)
Locking screws	M12 x 1.75 x 11mm - DEXX [®] Drive

Kerb Rail

Height	122mm
Width	24mm

Weight

Variable depending on application/code	
Stanchion with clamps	7.2 to 8.0kg
Rail @ 6.0m	21.6kg
Balustrade	29kg

Fixings

Stanchion attachment to

Concrete	M12 galvanized mechanical concrete anchor
Structural steel	M16 galvanized high tensile bolt set

Fixings cont.

Timber	Stainless or galv coach screws
*Other Fixing	options are availble on request

Compliance

Moddex CB35 balustrades are designed and manufactured in accordance with the New Zealand Building Code D1 Access Routes and F4 Safety from Falling.
Galvanized to AS 4792 and AS/NZS 4680:2006 (where applicable).

Testing

Testing and performance based on requirement of Standard AS/NZS 1170.1 Clause 3.6 Table 3.3. Static load testing has been performed and

independant testing has been carried out to confirm the suitability of the Moddex system in maritime conditions.

Warranty

5 years from date of purchase subject to correct installation, use and maintenance in accordance with manufacturer's specifications and recommendations, unless otherwise negotiated at the time of purchase

Basis of Design

When designed as per the Moddex PS1

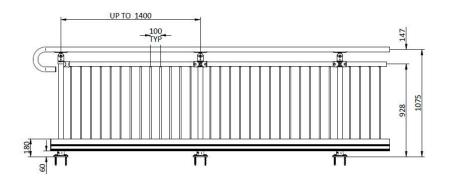
- 1. Design Life: 50 years minimum
- 2. Building Occupancy: A, B/E & C3
- 3. Loadings: AS/NZS 1170.1:2002 Table 3.3 AS 1657:2013 CL6.1
- 4. Live Loadings: Line: 0.75 kN/m Concentrated: 0.6 kN Infill: 1KPa/0.5KN

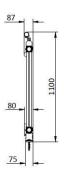
BPIR

BPIR, set new minimum requirements for the level of information required about building products supplied to the New Zealand market. Moddex is committed to meeting these requirements - download the latest information

https://moddex.com/resources/downloads/#bpir-sheets

Technical Information



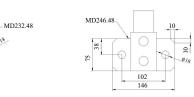


Mount Dimensions

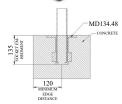
FIXING TO CONCRETE

T2 - Top Mount (2 Fixings) F2 - Face Mount (2 Fixings)



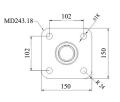






T4 - Top Mount (4 Fixings)

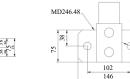




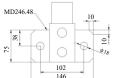
FIXING TO STEEL

MD251.48

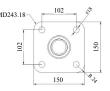
T2 - Top Mount (2 Fixings)



F2 - Face Mount (2 Fixings)



T4 - Top Mount (4 Fixings)

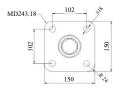


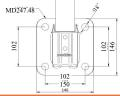
FIXING TO TIMBER

T4 - Top Mount (4 Fixings)

MD251.48







Standard References

New Zealand Building Code

- As noted in NZBC Clause D1 Access Routes, handrails shall be provided on both sides of accessible stairways and accessible ramps.
- When a ramp, stair or landing is situated so that a person could fall 1m or more, then a barrier shall be provided that meets the requirements of NZBC Clause F4 Safety from falling.

DOWNLOAD OUR GUIDE TO HANDRAIL & BALUSTRADE COMPLIANCE HERE

 $Important\ Note: Failure\ to\ supply\ and/or\ install\ proprietary\ product\ in\ accordance\ with\ above\ Standards\ and\ codes\ and\ the\ Moddex\ PS1,\ voids\ complete\ system\ certification\ and/or\ warranty.$

Designed and manufactured by Moddex. @Moddex Group. All Rights Reserved.

For information or technical support please contact us

- T 1800 663 339 (AU)
- T 0800 663 339 (NZ)